INSTRUCTION MANUAL



220~240V 50Hz





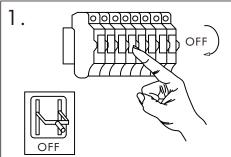


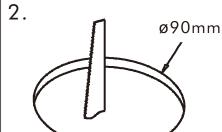


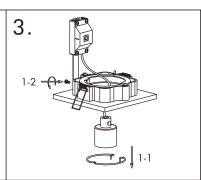




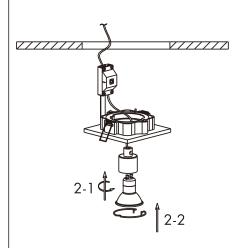
Qure DL GU10-1

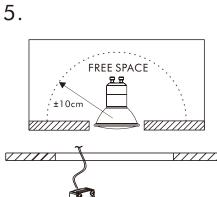


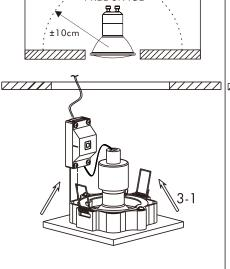




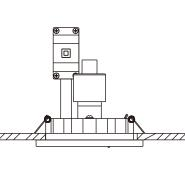
4. INPUT: AC220~240V





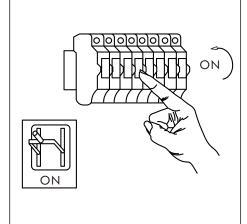


6.



Warning: When replacing a halogen lamp, wait for it to cool, for a minimum of 5 minutes

7.



Overall Sizes:

