INSTRUCTION MANUAL













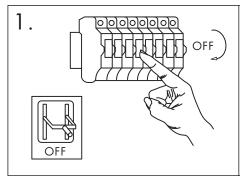


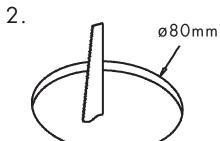


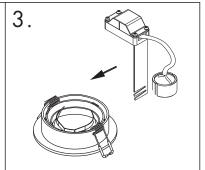




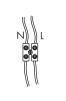
Rondoo DL 1 Aluminium 44803



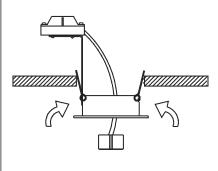




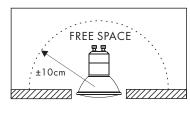
4.

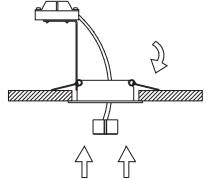


INPUT: AC220~240V

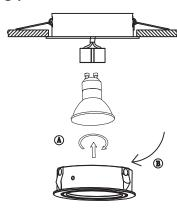








6.



Warning:

When replacing a halogen lamp, wait for it to cool, for a minimum of 5 minutes

7.

