## INSTRUCTION MANUAL











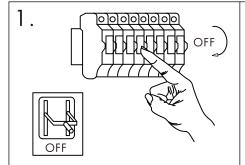


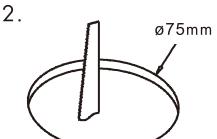






## Cisco DL set of 10





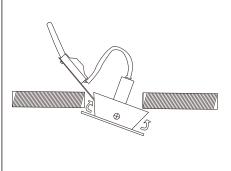
5.

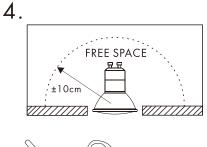


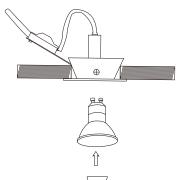
3.



INPUT: AC220~240V



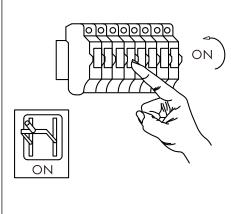


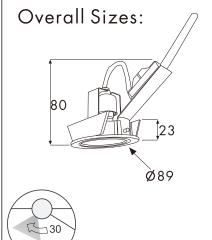


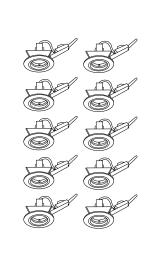


Warning: When replacing a halogen lamp, wait for it to cool, for a minimum of 5 minutes

6.







FittinQ B.V.

Smaragdweg 52, 5527 LB Hapert, The Netherlands www.qazqa.nl

QAZQA